## **INC Reality Check WG**

Considerations to be raised at GAC WS2 Meeting on July 1, Vienna

## **INC** reality check WG

#### **Output:**

- To develop a more detailed but not binding understanding of the INC process, focus on Article 20d CAM NC
- To test the INC process on the basis of realistic proposal/case of demand for new cross-border capacity – NL-BE-FR INC realistic case
- If inconsistencies of the process will be identified, indication of proposed improvements of the INC process can be considered (based on the results of the "Reality Check") within a CAM NC amendment comitology process in Q2/2016

#### Timing:

February to June 2016

## Organization and Stakeholder involvement

- The INC Reality Check WG is chaired by ENTSOG INC Team
- WG members:
  - ENTSOG INC team
  - 16 TSOs Enagas, Ontras, GRTgaz, Open Grid Europe, eustream, Gas Connect Austria, Gascade, NET4GAS, GTS, National Grid, Fluxys, Fluxys TENP, Gasunie Deutschland, SNAM, Gaz-System, FGSZ
  - INC Prime Movers Gazprom, IFIEC, IOGP and GIE
  - European Commission (observer)

## 10 WG meetings since February 2016

#### **Past events:**

- Kick off Meeting/teleconference February 18
- 2<sup>nd</sup> Meeting 29 February half day teleconference
- 3<sup>rd</sup> Meeting 16 March half day teleconference
- 4<sup>th</sup> meeting 4 April Face-to-Face full day meeting
- 5<sup>th</sup> meeting 13 April Face-to-Face full day meeting
- 6<sup>th</sup> meeting 18 April half day teleconference
- 22 April 2016 Reporting of the first findings at GAC WS2 meeting
- 7<sup>th</sup> meeting 19 May full day meeting
- 8<sup>th</sup> meeting 2 June full day meeting
- 9<sup>th</sup> meeting 20 June teleconference
- 10<sup>th</sup> meeting 27 June full day meeting

#### Work done – Recommendations of the WG

#### **INC reality check WG sent 7 recommendations to EC on April 20**

- 5 recommendations (out of 7) from the recommendation paper were included to CAM NC:
  - Booking horizon for existing capacity: Art. 11(3) [CAM]
  - Absence of/late NRA decisions: Art. 24(1)-(2) [former Art. 20b(5)-(6)] [CAM]
  - Auction as a 'fall-back' from AAM: Art. 24(2) [former Art. 20b(6)] [CAM]
  - Definition of Alternative allocation mechanism: Art. 3(24) [former No. (6)] [CAM]
  - Application of fixed price: Art. 25(1)(b) [TAR]
- The WG sent additional 2 recommendations to EC on June 3:
  - Risk of hampering the INC process due to the intermediary annual auction
  - 20% of INC CAP to be set aside

These recommendations were not included into CAM NC text.

The WG sent additional 2 recommendations to EC on June 28

## Transitional arrangements: CAM NC Art. 27

#### **Current wording of Article 27**

"In the case of incremental capacity processes initiated but not completed before the application date of this Regulation[specific date to inserted by OP], those processes shall continue in accordance with the subsequent phase of the respective incremental capacity process in accordance with Articles 22 to 26."

#### **Concerns**

- > The ambiguity of the EC wording represents a risk, that the project would have to be re-started according to the new provisions for an Incremental process and thus being detrimental to the development of the network
  - Legal uncertainty, which may lead to a stop of processing currently ongoing projects
  - Risk of delay of already started projects due to a possible re-start or legal uncertainty
  - Financial risks for the involved parties due to potential delays or a project re-start,
     which may even lead to an abandonment of an already started project

## Transitional arrangements: CAM NC Art. 27

#### **Proposal**

- > New wording proposal for Article 27, which allows for smooth transition between ongoing and upcoming projects that is unambiguous:
- > "Only in the case of incremental capacity processes initiated but not completed before the application date of this Regulation, those processes shall continue in accordance with the existing legal framework, which was applicable when these processes were initiated."

>

## Application of mandatory minimum premium Art. 37.3 TAR NC

#### **Current text**

"In case the allocation of all incremental capacity at the reference price would not generate sufficient revenues for a positive economic test outcome, a mandatory minimum premium may be applied in the first auction in which the incremental capacity is offered.[...]."

#### Concern

> The TAR NC is not clear on the possibility to apply mandatory minimum premium under AAM.

#### **Proposal**

> To add AAM to the 1<sup>st</sup> sentence the of Art 37.3 TAR NC as follows: "In case the allocation of all incremental capacity at the reference price would not generate sufficient revenues for a positive economic test outcome, a mandatory minimum premium may be applied in the first auction or alternative allocation mechanism in which the incremental capacity is offered."

## 20% of CAP to be set aside: Art. 20d(4)

Frontier Economics report commissioned by ACER: The application of a quota equal to 20% results in only 60% coverage of total cost by upfront commitments.

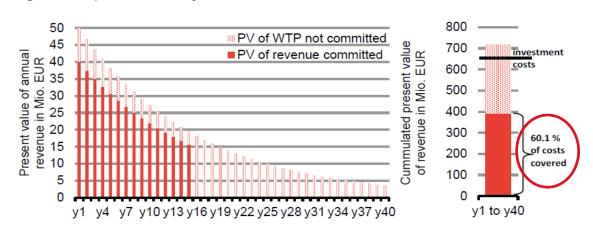
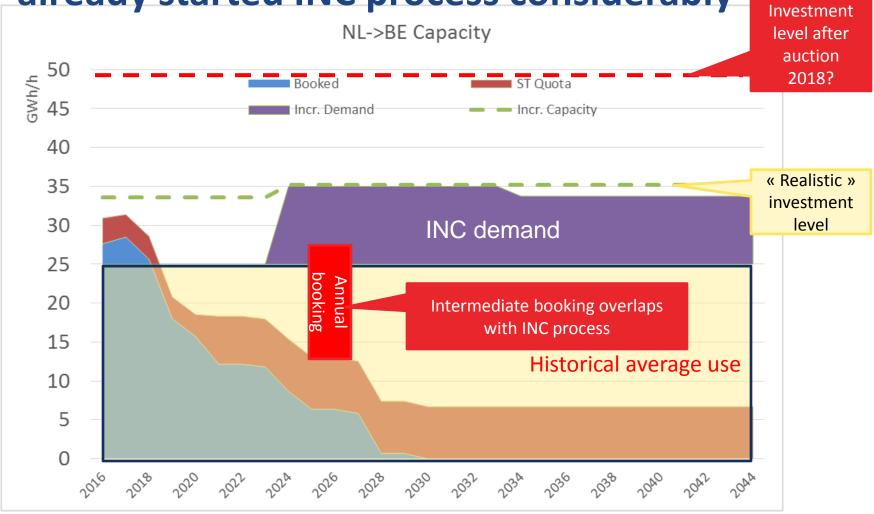


Figure 9. Impact of retaining 20% for short and medium term allocation

Source: Frontier; assumption of €50 million annual undiscounted revenue, 6.5 % discount rate on future revenue, 40 years economic lifetime of asset, 15 year booking horizon of shippers

- Costs covered by upfront commitments of shippers
- Costs potentially socialized to all gas customers

Intermediary annual auction can hamper already started INC process considerably



Solution: « freezing » the capacity > Y+5 in the intermediary annual auction

### **Next steps**

- ENTSOG and involved TSOs agreed with prolongation of the INC Reality check WG work (up to September/October 2016)
  - To continue and finalize the process of the NL-BE-FR INC realistic case regarding:
    - Capacity allocation mechanism
    - Economic aspects Reserve price, f-factor and minimum premium

# Current status of the virtual realistic case NL-BE-FR INC project

#### **Disclaimer**

This presentation constitutes the preliminary outcome of the discussions within the INC Reality Check Working Group which took place from February to June 2016. It has been prepared for the purposes of informing the Gas Advisory Council WS 2 at the meeting of July 1 2016.

The INC Reality Check Working Group consists of the representatives of ENTSOG, IFIEC, IOGP, GIE, Gazprom group. The proposals set out in this presentation do not constitute the official position of those entities. Such proposals are the preliminary findings by the INC Reality Check Working Group with regards to the current text of the CAM NC amendment on the matter of incremental capacity and the TAR NC which are both undergoing the comitology process. The final content of the CAM NC and the TAR NC shall be subject to the outcome of the procedure according to Article 5a(1) to (4) and Article 7 of Council Decision 1999/468/EC, as foreseen by Article 28(2) of Regulation (EC) No 715/2009.

## Positive effects of INC capacity

- New capacity is built according to market demand
- > Additional gas to the EU gas markets
- Improvement of competition on gas markets -> lower gas prices for final consumers
- Increase of Security of Supply

## Without a successful Incremental capacity process the positive effect will not materialize

> Goal is to have successful Incremental capacity projects

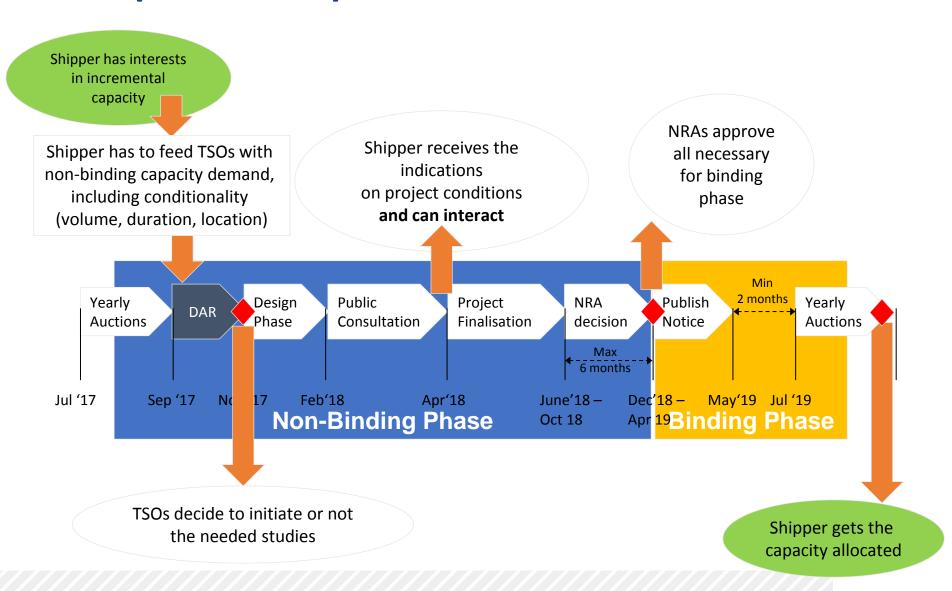
## Reminder of the WG objective

 A STUDY CASE AIMING AT TESTING THE WORKABILITY OF THE CAM NC

DOES THE NC TRIGGER NEW PROBLEMS?

DOES THE NC HAMPER THE POSSIBILITY TO FIND SOLUTIONS?

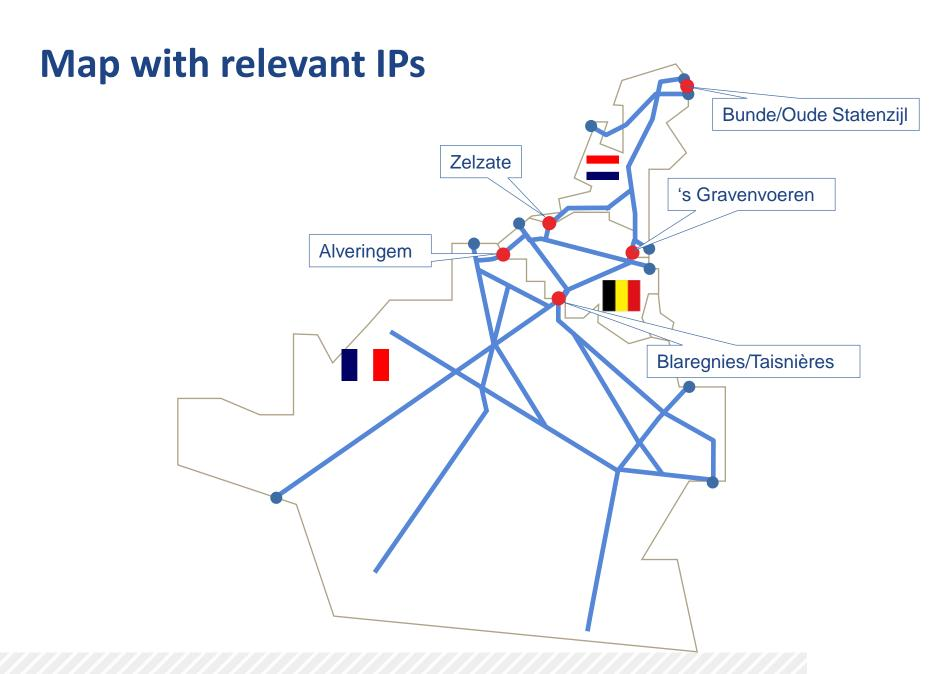
#### **INC** process steps



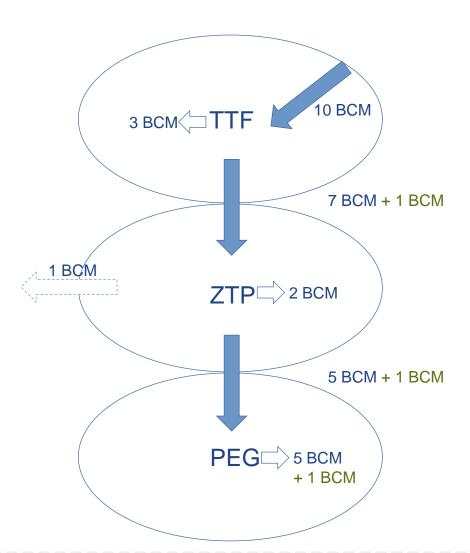
#### Virtual case NL-BE-FR

#### **Current status:**

- Demand Assessment done
- Offer levels and corresponding investments done
- Economic aspects work in progress
- Reserve price, f-factor and mandatory premium work in progress
- Alternative Allocation rule work in progress



## The (virtual) demand



GCV = 10 kWh/m<sup>3</sup>(n) Load Factor = 8000h 1 BCM/y = 10 TWh/y  $\rightarrow$  1,25 GW

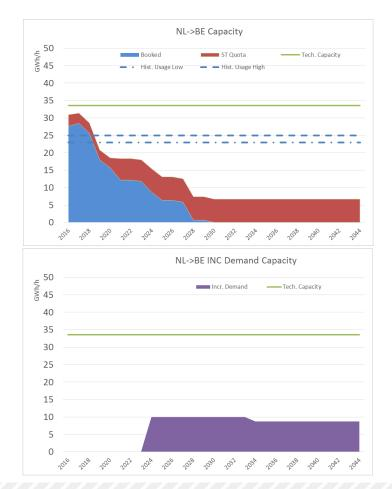
#### Gazprom

- NL→BE: 7 BCM = 8,75 GW
- BE $\rightarrow$ FR: 5 BCM = 6,25 GW
- Assumed 20 years, as from 2024
- All or none, over the route and years
- Fixed price option and alt. method

#### Industrial customer

- NL→BE: 1 BCM = 1,25 GW
- BE→FR: 1 BCM = 1,25 GW
- Assumed 10 years\*, as from 2024

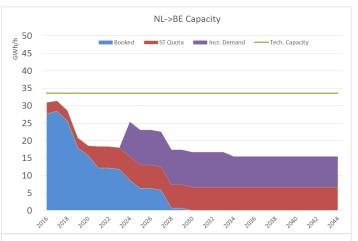
# Incremental Demand vs. Existing Capacity − NL→BE

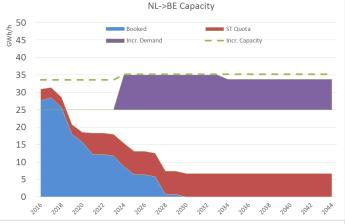


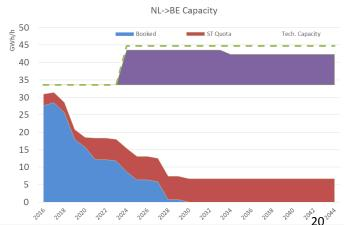
Option 1:
On top of Existing
Contracts +
Quotas
→ No Incremental
capacity

Option 2: On top of High Hist. Usage → +1,6 GW, incl. 10% Quotas

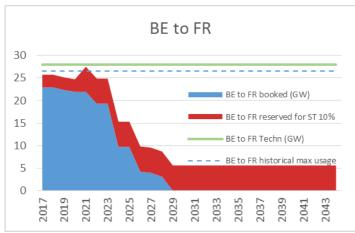
Option 3: On top of Existing Tech. Capacity → +11,1 GW, incl. 10% Quotas

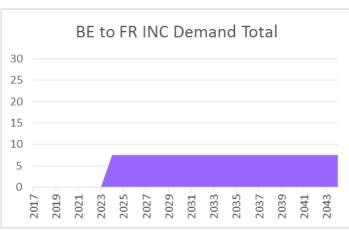




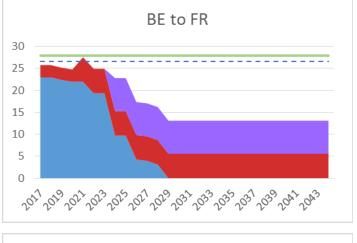


# Incremental Demand vs. Existing Capacity − BE→FR

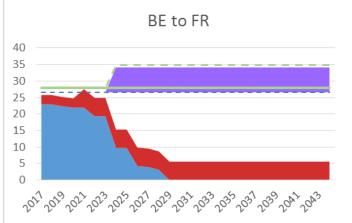




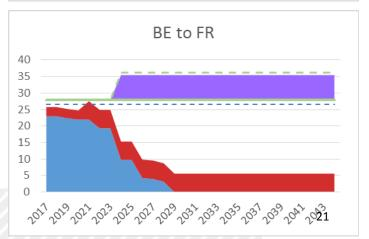
Option 1:
On top of Existing
Contracts +
Quotas
→ No Incremental
capacity



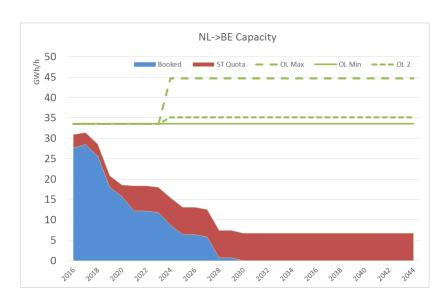
Option 2: On top of High Hist. Usage → +6.9 GW, incl. 10% Quotas

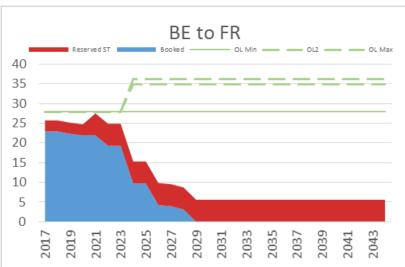


Option 3: On top of Existing Tech. Capacity → +8.3 GW, incl. 10% Quotas



## **DAR Conclusions => projected offer levels**





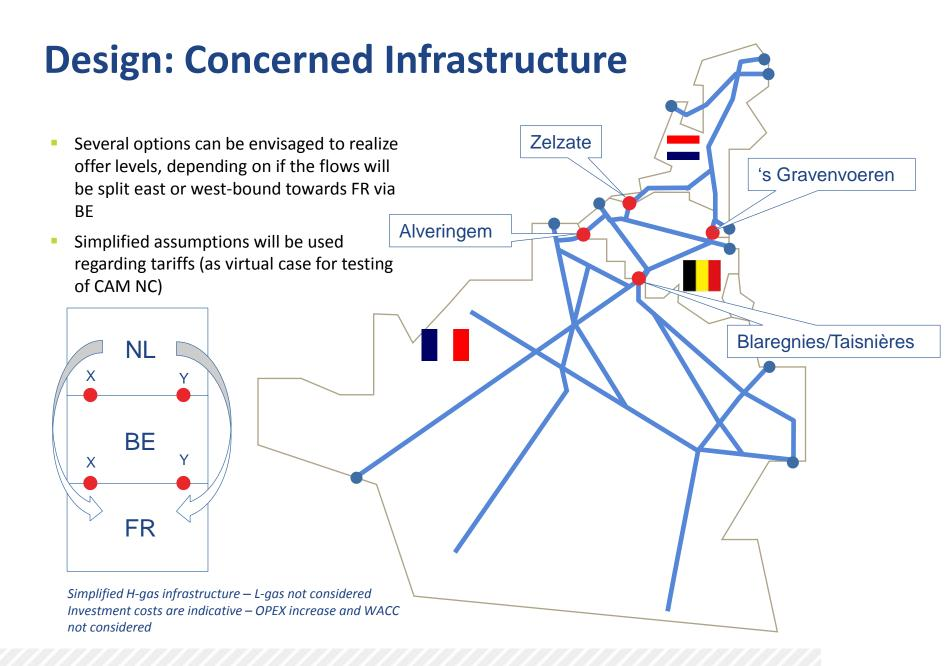
#### 4 demand scenarios leading to 4 offer levels (OL)

- OL Min = Existing Tech Capacity
- OL Max = INC Demand [+ Quotas fully as INC capacity]
- OL 50% = INC Demand partially met with 50% existing and 50% incremental
- OL 5% = INC Demand met with 95% existing and 5% incremental

#### **Identified issues:**

- Commingling issues solved by latest CAM NC changes
- How to manage that existing capacity assessed to partially meet the demand in the odd year (at DAR moment) could get booked out during the yearly auction in the next even year

Considering the existing available capacity, ST quotas on OL Max will not be further considered



#### **DESIGN: "OL MAX"** → Lowest total cost 1.35 bn€\*

- NRAs and TSOs collaboration is key to find the solution leading to the lowest total investment cost
  - Several combinations above 1.5 bn€
  - 4 combinations are comparable from a total cost perspective ~1.35 bn€ and are based on different flow repartition East ↔ West
- Relative different investments in respective countries: 100 m€ BE vs NL and 200 m€ BE vs FR
  - Key discussion: project residual risks (quotas) to be borne by the respective domestic market (f-factor vs mandatory premium) → NRAs and TSOs collaboration is key



<sup>\*</sup> GRT Exit cost: based on 1 extra CCGT in North and extra BZK transit towards CH. Could be 0 if based on substituted gas (no extra demand)

INC Reality Check WG / 1 July 2016

24

## Cooperation between NRAs & TSOs is key to select the most suitable combination (OLMAX)

NL-BE	NL	BE	Sub- total NL- BE	BE-FR	BE	FR	Sub- total BE- FR	FREXIT		Total	TOT NL	TOT BE	TOT FR
100%GRA	78	230	308	100%BLA	250	615	865	CCGT+BZK	165	1338	78	480	780
100%GRA	78	230	308	100%ALV	1	855	856	CCGT+BZK	165	1329	78	231	1020
100%GRA	78	230	308	50%BLA – 50%ALV	125	885	1010	CCGT+BZK	95	1413	78	355	980
100%ZZ	247	210	457	100%BLA	250	615	865	CCGT+BZK	165	1487	247	460	780
100%ZZ	247	210	457	100%ALV	1	855	856	CCGT+BZK	165	1478	247	211	1020
100%ZZ	247	210	457	50%BLA – 50%ALV	125	885	1010	CCGT+BZK	95	1562	247	335	980
50%GRA – 50%ZZ	177	160	337	100%BLA	250	615	865	CCGT+BZK	165	1367	177	410	780
50%GRA – 50%ZZ	177	160	337	100%ALV	1	855	856	CCGT+BZK	165	1358	177	161	1020
50%GRA – 50%ZZ	177	160	337	50%BLA – 50%ALV	125	885	1010	CCGT+BZK	95	1442	177	285	980

EXAMPLE: 4 options supporting the same offer level, leading to investments in Belgium in a 1 to 3 ratio (160 m€ vs 480 m€)

#### DESIGN: "OL 50%" → Lowest total cost ~550 m€\*

- NRAs and TSOs collaboration is key to find the solution leading to the lowest total investment cost
  - Several combinations above 600 mio€
  - 2 combinations are comparable from a total cost perspective ~550 mio€ and are based on different flow repartition East → West
- Key discussion: project residual risks (quotas) to be borne by the respective domestic market (f-factor vs mandatory premium) → NRAs and TSOs collaboration is key



<sup>\*</sup> GRT Exit cost: based on 1 extra CCGT in North and extra BZK transit towards CH. Could be 0 if based on substituted gas (no extra demand)
INC Reality Check WG / 1 July 2016

26

## DESIGN: "OL 50%" – Details on possible combinations

NL-BE	NL	BE	Sub- total NL- BE	BE-FR	BE	FR	Sub- total BE- FR	FREXIT		Total	TOT NL	TOT BE	TOT FR
100%GRA	25	130	155	100%BLA	125	190	315	CCGT+BZK	95	565	25	255	285
100%GRA	25	130	155	100%ALV	1	365	366	CCGT+BZK	95	616	25	131	460
100%GRA	25	130	155	50%BLA – 50%ALV	65	300	365	CCGT+BZK	95	615	25	195	395
100%ZZ	152	110	262	100%BLA	125	190	315	CCGT+BZK	95	672	152	235	285
100%ZZ	152	110	262	100%ALV	1	365	366	CCGT+BZK	95	723	152	111	460
100%ZZ	152	110	262	50%BLA – 50%ALV	65	300	365	CCGT+BZK	95	722	152	175	395
50%GRA – 50%ZZ	41	95	136	100%BLA	125	190	315	CCGT+BZK	95	546	41	220	285
50%GRA – 50%ZZ	41	95	136	100%ALV	1	365	366	CCGT+BZK	95	597	41	96	460
50%GRA – 50%ZZ	41	95	136	50%BLA – 50%ALV	65	300	365	CCGT+BZK	95	596	41	160	395

2 options supporting the same offer level, leading to investments in the Netherlands in a 1 to 2 ratio (24 m€ vs 41 m€)

#### DESIGN: "OL 5%" → Lowest total cost ~30 m€

- Minimum pipe investment and investment in metering stations at all 4 concerned IPs
- Minimum investments in pipe / metering stations at all 4 concerned IPs
  - Yields a marginal increase of the capacity
  - No real "asymmetric" investment nor further findings relevant for the f-factor / short term quota discussion

#### **DESIGN: Conclusion on offer levels**

- Lowest overall cost options are retained → most beneficial to the market
- Still several options for each offer level remaining
- Each option characterized by different investment profile in each country → this will lead to different views – from different stakeholders – regarding:
  - Quotas
  - F-factor
  - Mandatory premium
- Cooperation between NRAs & TSOs is key to select the most suitable combination for each Offer Level

## **ECON:** Economic test – preliminary findings

- Due to the transit nature of this INC capacity project, expected that NRAs will require high level of upfront commitments -> that requires:
  - F-factor close to 1
  - Mandatory premium to be used
- Mandatory minimum premium has to close the gap between regulatory asset life (40 to 60y) and maximum period of commitments (15 to 20y)
- F-factor needs to be close to 1, otherwise there is a risk that economic test fails due to insufficient coverage of the estimated increase of TSO's revenues based on placed capacity bids by Network Users
- Some bidders (Bidder 2) may have negative impact on Economic test



## **ALLOC:** Allocation mechanism – preliminary findings

- The allocation rule is meant to be used when demand exceeds offer
  - Offer levels are designed to accommodate the expected demand, yet still nonbinding
  - → all demand is "expected" to be served
- If demand exceeds offer, the rule will lead to reduce (partly) some (or all) bids
  - Some form of allocation rules have to be defined to pass the economic test, therefore prioritization of booking duration might be needed. In such a situation the 20% quota (not min 10% quota as a default rule) would apply according to current version of CAM NC Art 26, leading to additional investment costs => negative impact on tariffs.

### **Next steps**

- > ENTSOG and involved TSOs agreed on prolongation of the INC Reality check WG work (up to September/October 2016)
  - To continue and finalize the process of the NL-BE-FR INC realistic case regarding:
    - Capacity allocation mechanism
    - Economic aspects Reserve price, f-factor and minimum premium

#### **Thank You for Your Attention**

Jan Vitovsky Subject Manager, Capacity

ENTSOG -- European Network of Transmission System Operators for Gas Avenue de Cortenbergh 100, B-1000 Brussels

EML: jan.vitovsky@entsog.eu

WWW: www.entsog.eu