

# Comparative results of three Gazprom export gas auctions, 2015-2016

# A.Medvedev, Deputy CEO, Gazprom

Presentation at the 21<sup>th</sup> WS2 GAC meeting, Gazprom export, St.Petersbourg, 21.10.2016



Auctions and tenders are additional market instrument - on top of the baseload Long-term large scale contracts

Auctions are designed to test:

- selling of additional volumes
- selling at different locations
- different market instruments (e.g. services, flexibility)
- acceptable price instruments

And develop Seller's

- general sales conditions
- price benchmark
- customer network

Auctions and tenders are a simplified and less expensive alternative to exchange or OTC market through a broker.

The format of Auctions and tenders is a sole discretion of a Seller.

So far Gazprom has organized 3 European natural gas auctions.



## **1st West European Gas Auction**

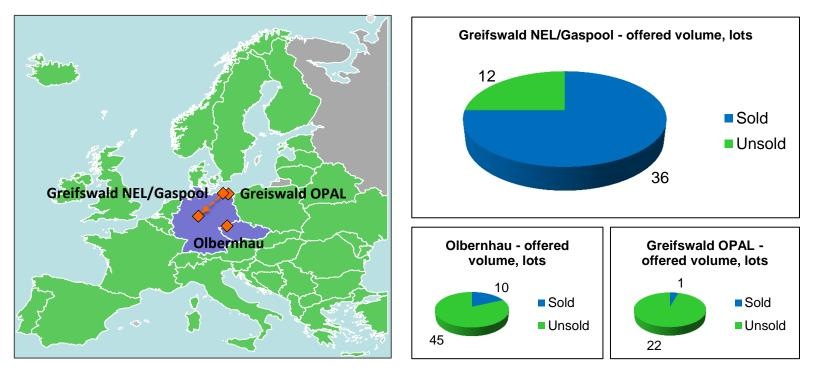
**Conducted in September 2015** 

Delivery Period – Winter 2015/2016

Volume offered – 3.24 bcm in 127 lots per 60 mWh/h (140 mcm/d) each

Delivery Points: Greifswald NEL/Gaspool, Greifswald OPAL, Olbernau

Volume sold – 1.2 bcm (47 lots)





## **Baltic countries Gas Auction**

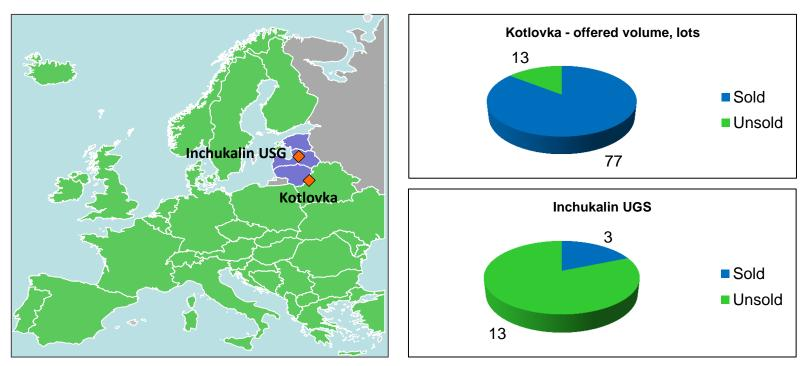
# Conducted in March 2016

Delivery Period – Q2, Q3, Q4 2016

Volume offered – 0.56 bcm in 106 lots per 57 700 cm/d each

Delivery Points: Kotlovka, Inchukalin UGS

Volume sold – 0.424 bcm (80 lots)





### **2nd West European Gas Auction**

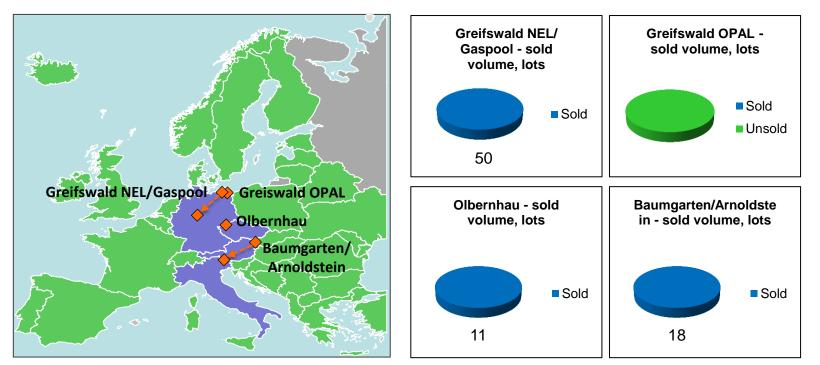
### **Conducted in September 2016**

Delivery Period – Winter 2016/2017

<u>Volume offered</u> – lots per 60 mWh/h (140 mcm/d) each, total volume and number of lots were not published

Delivery Points: Greifswald NEL/Gaspool, Graifswald OPAL, Olbernhau, Baumgarten/Arnoldstein

Volume sold – 2 bcm (79 lots)



# **G**[A3]]POM West European Gas Auctions 2015/2016 comparison

